# Fall 2017 Graduating Class The Outcomes Survey

12-Month Snapshot of Post-Graduation Responses

Survey Responses as of December 2018


Academic and Student Affairs
Office of Institutional Effectiveness
303 University Drive
UOG Station, Mangilao, GU 96923
671-735-2646
www.uog.edu/oie
oie@triton.uog.edu



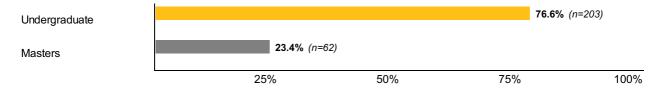




# Response Rate Summary



#### **Population By Degree Level**



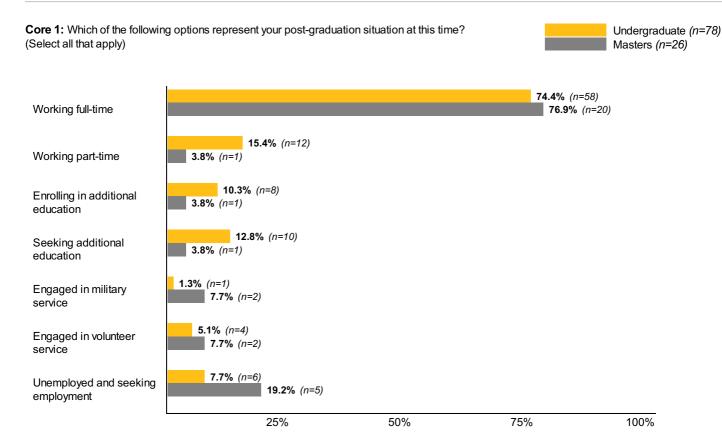
#### **Respondents By Degree Level**







## **General Outcomes**







# **General Outcomes**

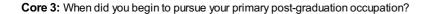
Core 2: Which of the options above would you identify as your primary status post-graduation?

	<b>Undergraduate</b> n=78	Masters n=26
Working full-time	<b>69.2%</b> (n=54)	<b>76.9%</b> (n=20)
Working part-time	<b>12.8%</b> (n=10)	<b>0.0%</b> (n=0)
Enrolling in additional education	<b>5.1%</b> (n=4)	<b>3.8%</b> (n=1)
Seeking additional education	5.1% (n=4)	<b>0.0%</b> (n=0)
Engaged in military service	<b>1.3%</b> (n=1)	<b>0.0%</b> (n=0)
Unemployed and seeking employment	<b>6.4%</b> (n=5)	<b>19.2%</b> (n=5)

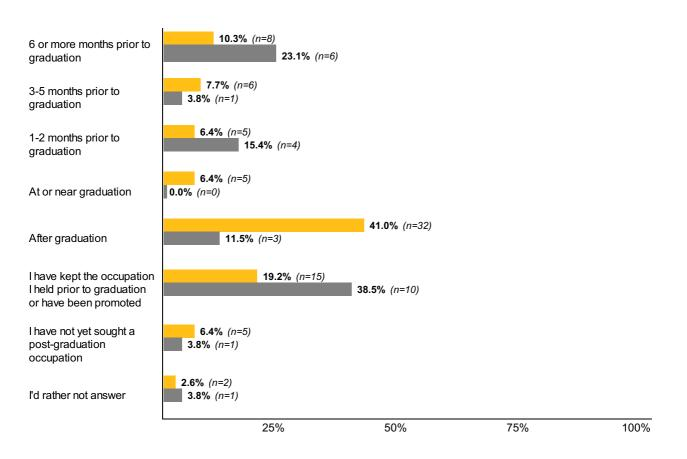




## **General Outcomes**

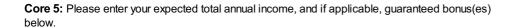




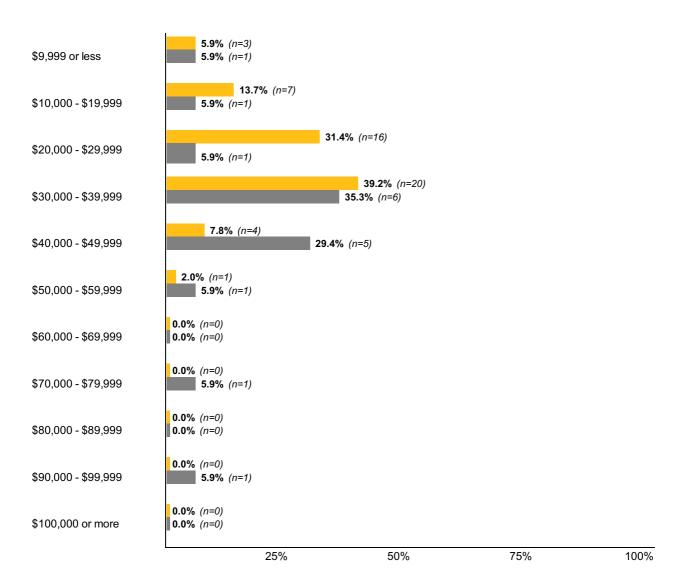












Overall median income: \$31,000

Median income for *Undergraduate* students: \$29,000

Median income for Masters students: \$38,000

To protect respondent confidentiality, median incomes have been rounded to the nearest \$500 interval.





Core 6: Which of the following best describes your occupation?

	<b>Undergraduate</b> n=65	<b>Masters</b> n=19
Employed by an organization	<b>60.0%</b> (n=39)	<b>94.7%</b> (n=18)
Employed freelance	<b>1.5%</b> (n=1)	<b>0.0%</b> (n=0)
Self-employed	<b>3.1%</b> (n=2)	<b>0.0%</b> (n=0)
Employed in a temporary / contract work assignment	<b>10.8%</b> (n=7)	<b>0.0%</b> (n=0)
Employed in a postgraduate internship	<b>1.5%</b> (n=1)	<b>0.0%</b> (n=0)
Employed in a faculty position at an institution of higher learning	<b>1.5%</b> (n=1)	<b>0.0%</b> (n=0)
Employed in any other work category	<b>18.5%</b> (n=12)	<b>5.3%</b> (n=1)
l'd rather not answer	<b>3.1%</b> (n=2)	<b>0.0%</b> (n=0)





Core 7: Do you/will you hold more than one paid position?

	Undergraduate n=65	<b>Masters</b> n=19
Yes	<b>23.1%</b> (n=15)	<b>42.1%</b> (n=8)
No	<b>69.2</b> % ( <i>n=45</i> )	<b>52.6%</b> (n=10)
I'd rather not answer	<b>7.7%</b> (n=5)	5.3% (n=1)





# Occupation: Industry

**Core 9 & Core 13:** Which of the following best describes the industry and job function of the occupation you do/will hold?

	Undergraduate n=52	Masters n=15
Education	<b>25.0%</b> (n=13)	<b>40.0%</b> (n=6)
Government / Public Administration	<b>5.8%</b> (n=3)	<b>26.7%</b> (n=4)
Banking	<b>7.7%</b> (n=4)	<b>6.7%</b> (n=1)
Human Resources	<b>7.7%</b> (n=4)	<b>0.0%</b> (n=0)
Hospitality - Hotel / Restaurant Management	<b>5.8%</b> (n=3)	<b>0.0%</b> (n=0)
Accounting	<b>5.8%</b> (n=3)	<b>0.0%</b> (n=0)
Advertising	<b>5.8%</b> (n=3)	<b>0.0%</b> (n=0)
Consumer Services	<b>1.9%</b> (n=1)	<b>6.7%</b> (n=1)
Food & Beverage	<b>3.8%</b> (n=2)	<b>0.0%</b> (n=0)
Other / Unspecified	3.8% (n=2)	<b>0.0%</b> (n=0)
Healthcare / Health Services	<b>3.8%</b> (n=2)	<b>0.0%</b> (n=0)
Sciences	3.8% (n=2)	<b>0.0%</b> (n=0)
Construction	<b>1.9%</b> (n=1)	<b>0.0%</b> (n=0)
Arts & Entertainment	<b>1.9%</b> (n=1)	<b>0.0%</b> (n=0)
Military & Defense	<b>1.9%</b> (n=1)	<b>0.0%</b> (n=0)
Aviation / Airlines	<b>1.9%</b> (n=1)	<b>0.0%</b> (n=0)
Communications	<b>0.0%</b> (n=0)	<b>6.7%</b> (n=1)
Law Enforcement & Security	<b>0.0%</b> (n=0)	<b>6.7%</b> (n=1)
Telecommunications	<b>1.9%</b> (n=1)	<b>0.0%</b> (n=0)
Non-Profit / Philanthropy	<b>1.9%</b> (n=1)	<b>0.0%</b> (n=0)

Information Technology		<b>1.9%</b> (n=1)	<b>0.0%</b> (n=0)
Health, Wellness & Fitness	12-Month Post Graduation Survey Snapshot	<b>1.9%</b> (n=1)	<b>0.0%</b> (n=0)
Retail / Wholesale		<b>1.9%</b> (n=1)	<b>0.0%</b> (n=0)
Marketing		<b>0.0%</b> (n=0)	6.7% (n=1)
Travel & Tourism		<b>1.9%</b> (n=1)	<b>0.0%</b> (n=0)





# Occupation: Job Function

**Core 9 & Core 13:** Which of the following best describes the industry and job function of the occupation you do/will hold?

	Undergraduate n=50	Masters n=14
Teaching / Education	<b>18.0%</b> (n=9)	<b>7.1%</b> (n=1)
Accounting / Auditing	<b>12.0%</b> (n=6)	<b>7.1%</b> (n=1)
Education & Training	<b>2.0%</b> (n=1)	<b>28.6%</b> (n=4)
Human Resources	<b>8.0%</b> (n=4)	<b>0.0%</b> (n=0)
Other	<b>8.0%</b> (n=4)	<b>0.0%</b> (n=0)
Administrative / Support Services	<b>6.0%</b> (n=3)	<b>7.1%</b> (n=1)
Customer Service	<b>4.0%</b> (n=2)	<b>0.0%</b> (n=0)
Administration	<b>4.0%</b> (n=2)	<b>0.0%</b> (n=0)
Public Administration	<b>4.0%</b> (n=2)	<b>0.0%</b> (n=0)
Banking	<b>4.0%</b> (n=2)	<b>0.0%</b> (n=0)
Healthcare / Health Services	<b>4.0%</b> (n=2)	<b>0.0%</b> (n=0)
Hotel / Hospitality	<b>4.0%</b> (n=2)	<b>0.0%</b> (n=0)
Finance	<b>2.0%</b> (n=1)	<b>7.1%</b> (n=1)
Marketing	<b>2.0%</b> (n=1)	<b>7.1%</b> (n=1)
Business Development	<b>2.0%</b> (n=1)	<b>0.0%</b> (n=0)
Research	<b>0.0%</b> (n=0)	<b>7.1%</b> (n=1)
Criminal Justice	<b>0.0%</b> (n=0)	<b>7.1%</b> (n=1)
Research & Development	<b>2.0%</b> (n=1)	<b>0.0%</b> (n=0)
Counseling	<b>0.0%</b> (n=0)	<b>7.1%</b> (n=1)
Training	<b>2.0%</b> (n=1)	<b>0.0%</b> (n=0)

Law Enforcement / Security		<b>0.0%</b> (n=0)	<b>7.1%</b> (n=1)
Creative / Design	12-Month Post Graduation Survey Snapshot	<b>2.0%</b> (n=1)	<b>0.0%</b> (n=0)
Telecommunications		<b>2.0%</b> (n=1)	<b>0.0%</b> (n=0)
Information Technology		<b>2.0%</b> (n=1)	<b>0.0%</b> (n=0)
Technician		<b>2.0%</b> (n=1)	<b>0.0%</b> (n=0)
Editorial		<b>0.0%</b> (n=0)	7.1% (n=1)
Retail		<b>2.0%</b> (n=1)	<b>0.0%</b> (n=0)
Analyst		<b>2.0%</b> (n=1)	<b>0.0%</b> (n=0)





Core 10 & Core 14: Please enter the location of your occupation.

	Undergraduate n=8	Masters n=2
Other	<b>87.5%</b> (n=7)	<b>50.0</b> % (n=1)
NE	<b>12.5%</b> (n=1)	<b>0.0%</b> (n=0)
FL	<b>0.0%</b> (n=0)	<b>50.0%</b> (n=1)





**Core 15:** Which of these best describes your primary reason for being unemployed or not seeking employment?

	Undergraduate n=6	<b>Masters</b> n=5
Family or personal reasons	<b>33.3%</b> (n=2)	<b>60.0%</b> (n=3)
Enrolled / Enrolling in a degree or certificate program	<b>16.7%</b> (n=1)	<b>0.0%</b> (n=0)
Unable to find employment related to career goals or area of study	<b>33.3%</b> (n=2)	<b>0.0%</b> (n=0)
Unable to find employment where I live or want to live	<b>0.0%</b> (n=0)	<b>40.0%</b> (n=2)
Other	<b>16.7%</b> (n=1)	<b>0.0%</b> (n=0)





Core 16: Have you received any offers for employment that you did not accept?

	<b>Undergraduate</b> n=6	<b>Masters</b> n=5
Yes	<b>66.7%</b> (n=4)	<b>40.0%</b> (n=2)
No	<b>33.3%</b> (n=2)	<b>40.0%</b> (n=2)
I'd rather not answer	<b>0.0%</b> (n=0)	<b>20.0%</b> (n=1)



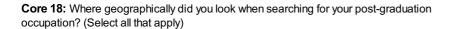


**Core 17:** Which of these best describe your reason(s) for not accepting your offer(s)? (Select all that apply)

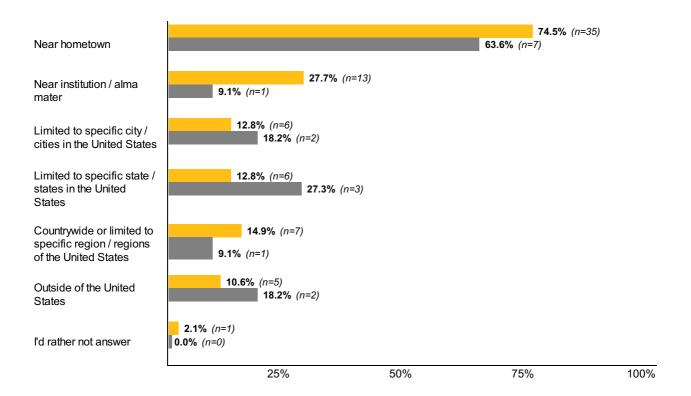
	Undergraduate n=4	<b>Masters</b> n=2
Family or personal reasons	<b>50.0%</b> (n=2)	<b>100.0%</b> (n=2)
Position had insufficient level of pay	<b>50.0%</b> (n=2)	<b>50.0%</b> (n=1)
Considering other offers / opportunities	<b>25.0%</b> (n=1)	<b>50.0%</b> (n=1)
Enrolled / Enrolling in a degree program	<b>25.0%</b> (n=1)	<b>0.0%</b> (n=0)
Position not located where I live or want to live	<b>25.0%</b> (n=1)	<b>0.0%</b> (n=0)















# **Additional Education Enrollment**

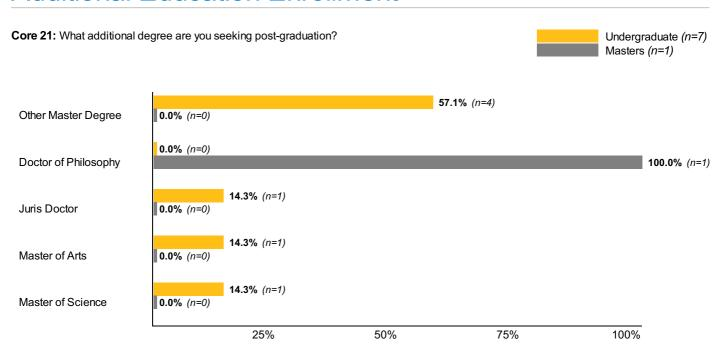
**Core 20:** Please answer each of the items below concerning the additional education you are pursuing.

	Undergraduate n=8	<b>Masters</b> n=1
Public administration and social service professions	<b>50.0%</b> (n=4)	<b>0.0%</b> (n=0)
Health professions and related programs	<b>25.0%</b> (n=2)	<b>0.0%</b> (n=0)
Natural resources and conservation	<b>0.0%</b> (n=0)	<b>100.0%</b> (n=1)
Legal professions and studies	<b>12.5%</b> (n=1)	<b>0.0%</b> (n=0)
Liberal arts and sciences, general studies and humanities	<b>12.5%</b> (n=1)	<b>0.0%</b> (n=0)





## **Additional Education Enrollment**







# Military Service

Core 24: In which branch of the military are you serving?

	Undergraduate n=1	<b>Masters</b> n=2
Army	<b>100.0%</b> (n=1)	<b>100.0%</b> (n=2)
Air Force	<b>0.0%</b> (n=0)	<b>0.0%</b> (n=0)
Coast Guard	<b>0.0%</b> (n=0)	<b>0.0%</b> (n=0)
Marines	<b>0.0%</b> (n=0)	<b>0.0%</b> (n=0)
Navy	<b>0.0%</b> (n=0)	<b>0.0%</b> (n=0)
l'd rather not answer	<b>0.0%</b> (n=0)	<b>0.0%</b> (n=0)

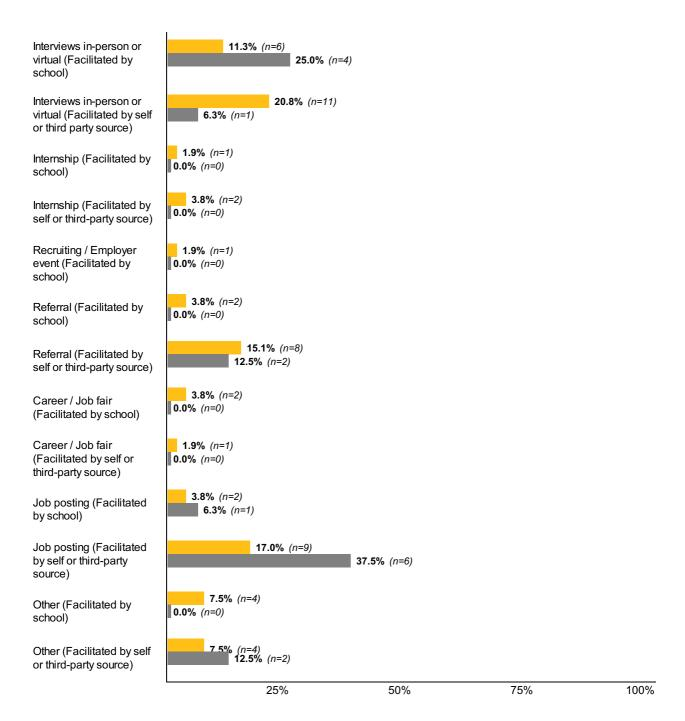




## Engagement

**Engagement 47:** Please indicate the primary job search activity that led to the job you accepted or hold. (Select one)









# Engagement

**Engagement 48:** How helpful did you find each of these resources when searching for an occupation?

	Undergraduate n=64	<b>Masters</b> n=21
Career Center Staff = Very Helpful	<b>1.6%</b> (n=1)	<b>4.8%</b> (n=1)
Career Center Staff = Helpful	<b>17.2%</b> (n=11)	<b>0.0%</b> (n=0)
Career Center Staff = Neither Helpful nor Unhelpful	<b>7.8%</b> (n=5)	<b>4.8%</b> (n=1)
Career Center Staff = Unhelpful	<b>0.0%</b> (n=0)	<b>0.0%</b> (n=0)
Career Center Staff = Very Unhelpful	<b>3.1%</b> (n=2)	<b>0.0%</b> (n=0)
Career Center Staff = I have never used this resource	<b>67.2%</b> (n=43)	<b>90.5</b> % (n=19)
Career Center Services = Very Helpful	<b>1.6%</b> (n=1)	<b>4.8%</b> (n=1)
Career Center Services = Helpful	<b>15.6%</b> (n=10)	<b>0.0%</b> (n=0)
Career Center Services = Neither Helpful nor Unhelpful	<b>9.4%</b> (n=6)	<b>4.8%</b> (n=1)
Career Center Services = Unhelpful	<b>0.0%</b> (n=0)	<b>0.0%</b> (n=0)
Career Center Services = Very Unhelpful	<b>4.7%</b> (n=3)	<b>0.0%</b> (n=0)
Career Center Services = I have never used this resource	<b>65.6%</b> (n=42)	<b>90.5</b> % (n=19)
Departmental Faculty / Staff / Services = Very Helpful	<b>7.8%</b> (n=5)	<b>9.5%</b> (n=2)
Departmental Faculty / Staff / Services = Helpful	<b>29.7%</b> (n=19)	<b>38.1%</b> (n=8)
Departmental Faculty / Staff / Services = Neither Helpful nor Unhelpful	<b>6.3%</b> (n=4)	<b>4.8%</b> (n=1)
Departmental Faculty / Staff / Services = Unhelpful	<b>0.0%</b> (n=0)	<b>0.0%</b> (n=0)
Departmental Faculty / Staff / Services = Very Unhelpful	<b>1.6%</b> (n=1)	<b>0.0%</b> (n=0)
Departmental Faculty / Staff / Services = I have never used this resource	<b>51.6%</b> (n=33)	<b>42.9%</b> (n=9)
Other Faculty / Staff / Services = Very Helpful	<b>6.3%</b> (n=4)	<b>4.8%</b> (n=1)
Other Faculty / Staff / Services = Helpful	<b>23.4%</b> (n=15)	<b>19.0%</b> (n=4)

Other Faculty / Staff / Services = Neither Helpful nor Unhelpful	<b>12.5%</b> (n=8)	<b>4.8%</b> (n=1)
Other Faculty / Staff / Services = Unhelpful  12-Month Post Graduation Survey Snapshot	<b>3.1%</b> (n=2)	<b>0.0%</b> (n=0)
Other Faculty / Staff / Services = Very Unhelpful	<b>1.6%</b> (n=1)	<b>0.0%</b> (n=0)
Other Faculty / Staff / Services = I have never used this resource	<b>48.4%</b> (n=31)	<b>71.4%</b> (n=15)
Academic Advising Staff / Services = Very Helpful	<b>9.4%</b> (n=6)	<b>4.8%</b> (n=1)
Academic Advising Staff / Services = Helpful	<b>28.1%</b> (n=18)	<b>33.3%</b> (n=7)
Academic Advising Staff / Services = Neither Helpful nor Unhelpful	<b>12.5%</b> (n=8)	<b>4.8%</b> (n=1)
Academic Advising Staff / Services = Unhelpful	<b>0.0%</b> (n=0)	<b>0.0%</b> (n=0)
Academic Advising Staff / Services = Very Unhelpful	<b>4.7%</b> (n=3)	<b>0.0%</b> (n=0)
Academic Advising Staff / Services = I have never used this resource	<b>40.6%</b> (n=26)	<b>57.1%</b> (n=12)
Alumni = Very Helpful	<b>17.2%</b> (n=11)	<b>23.8%</b> (n=5)
Alumni = Helpful	<b>32.8%</b> (n=21)	<b>33.3%</b> (n=7)
Alumni = Neither Helpful nor Unhelpful	<b>9.4%</b> (n=6)	<b>4.8%</b> (n=1)
Alumni = Unhelpful	<b>0.0%</b> (n=0)	<b>0.0%</b> (n=0)
Alumni = Very Unhelpful	<b>3.1%</b> (n=2)	<b>0.0%</b> (n=0)
Alumni = I have never used this resource	<b>35.9%</b> (n=23)	<b>38.1%</b> (n=8)
Family Members = Very Helpful	<b>32.8%</b> (n=21)	<b>23.8%</b> (n=5)
Family Members = Helpful	<b>39.1%</b> (n=25)	<b>42.9%</b> (n=9)
Family Members = Neither Helpful nor Unhelpful	<b>9.4%</b> (n=6)	<b>4.8%</b> (n=1)
Family Members = Unhelpful	<b>0.0%</b> (n=0)	<b>4.8%</b> (n=1)
Family Members = Very Unhelpful	1.6% (n=1)	<b>0.0%</b> (n=0)
Family Members = I have never used this resource	<b>14.1%</b> (n=9)	<b>23.8%</b> (n=5)
Bosses / Co-workers / Supervisors = Very Helpful	<b>21.9%</b> (n=14)	<b>4.8%</b> (n=1)
Bosses / Co-workers / Supervisors = Helpful	<b>42.2%</b> (n=27)	<b>61.9%</b> (n=13)
Bosses / Co-workers / Supervisors = Neither Helpful nor Unhelpful	<b>9.4%</b> (n=6)	<b>0.0%</b> (n=0)
Bosses / Co-workers / Supervisors = Unhelpful	<b>0.0%</b> (n=0)	<b>0.0%</b> (n=0)
Bosses / Co-workers / Supervisors = Very Unhelpful	<b>1.6%</b> (n=1)	<b>0.0%</b> (n=0)
Bosses / Co-workers / Supervisors = I have never used this resource	<b>21.9%</b> (n=14)	<b>33.3%</b> (n=7)

Professional Contacts / Organizations = Very Helpful	<b>21.9%</b> (n=14)	<b>19.0%</b> (n=4)
12-Month Post Graduation Survey Snapshot Professional Contacts / Organizations = Helpful	<b>40.6%</b> (n=26)	<b>42.9%</b> (n=9)
Professional Contacts / Organizations = Neither Helpful nor Unhelpful	<b>12.5%</b> (n=8)	<b>0.0%</b> (n=0)
Professional Contacts / Organizations = Unhelpful	<b>0.0%</b> (n=0)	<b>0.0%</b> (n=0)
Professional Contacts / Organizations = Very Unhelpful	<b>3.1%</b> (n=2)	<b>0.0%</b> (n=0)
Professional Contacts / Organizations = I have never used this resource	<b>20.3</b> % (n=13)	<b>38.1%</b> (n=8)
Peers = Very Helpful	<b>28.1%</b> (n=18)	<b>19.0%</b> (n=4)
Peers = Helpful	<b>45.3%</b> (n=29)	<b>42.9%</b> (n=9)
Peers = Neither Helpful nor Unhelpful	<b>7.8%</b> (n=5)	<b>9.5%</b> (n=2)
Peers = Unhelpful	<b>0.0%</b> (n=0)	<b>0.0%</b> (n=0)
Peers = Very Unhelpful	<b>3.1%</b> (n=2)	<b>0.0%</b> (n=0)
Peers = I have never used this resource	<b>15.6%</b> (n=10)	<b>28.6%</b> (n=6)

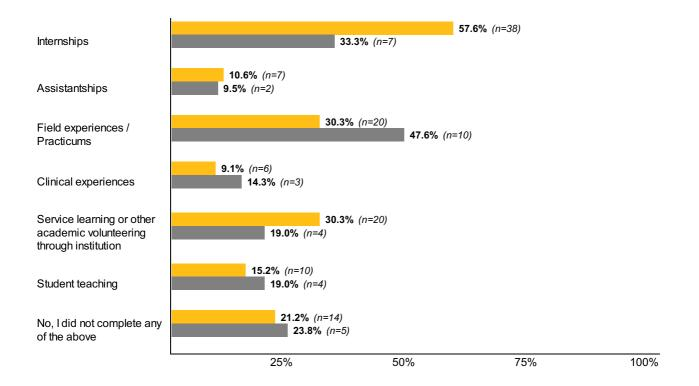




# Engagement

**Experiential 49:** Did you complete any of the following while working on your degree? (Select all that apply)









Experiential 51: How many internships did you complete?

	<b>Undergraduate</b> n=37	<b>Masters</b> n=7
1	<b>54.1%</b> (n=20)	<b>42.9%</b> (n=3)
2	<b>27.0%</b> (n=10)	<b>57.1%</b> (n=4)
3	<b>8.1%</b> (n=3)	<b>0.0%</b> (n=0)
4	<b>2.7%</b> (n=1)	<b>0.0%</b> (n=0)
5	<b>0.0%</b> (n=0)	<b>0.0%</b> (n=0)
More than 5	<b>2.7%</b> (n=1)	<b>0.0%</b> (n=0)
Other	<b>5.4%</b> (n=2)	<b>0.0%</b> (n=0)



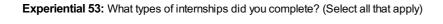


Experiential 52: Please indicate if these experiences were full or part-time. (Select all that apply)

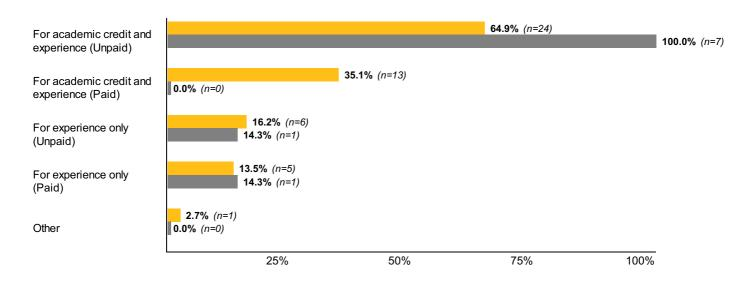
	<b>Undergraduate</b> n=37	<b>Masters</b> n=7
Part-time	<b>81.1%</b> (n=30)	<b>14.3%</b> (n=1)
Full-time	<b>24.3%</b> (n=9)	<b>85.7%</b> (n=6)





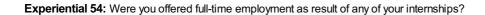




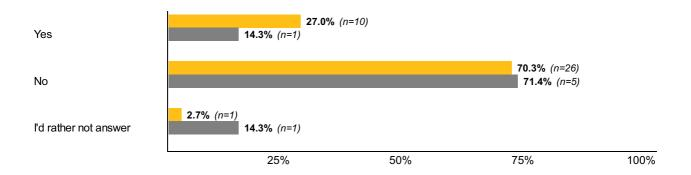






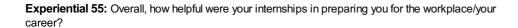




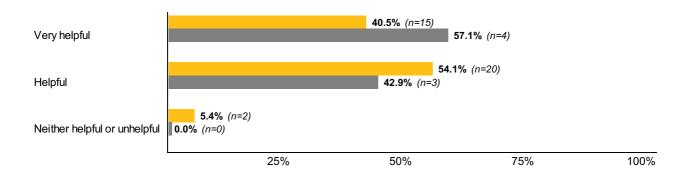










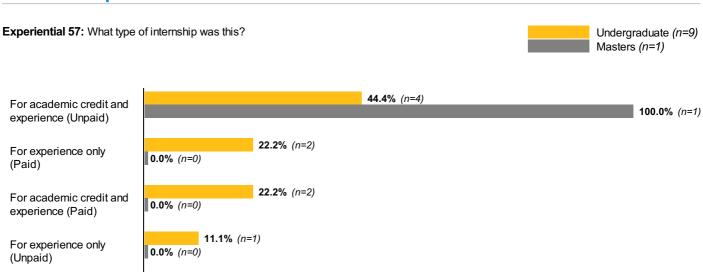




25%



# **Internships**



50%

75%

100%



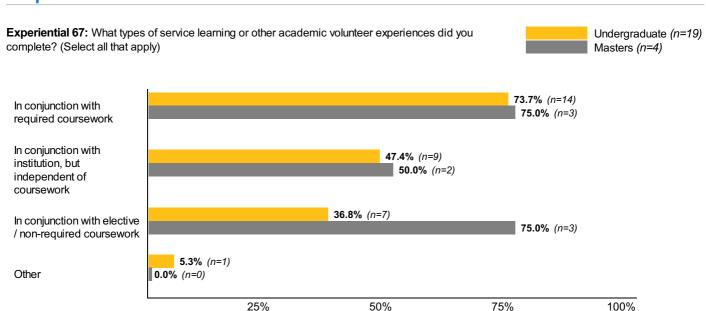


**Experiential 65:** How many service learning or other academic volunteer experiences did you complete?

	Undergraduate n=20	Masters n=4
1	<b>15.0%</b> (n=3)	<b>0.0%</b> (n=0)
2	<b>35.0%</b> (n=7)	<b>25.0%</b> (n=1)
3	<b>5.0%</b> (n=1)	<b>25.0%</b> (n=1)
4	<b>0.0%</b> (n=0)	<b>0.0%</b> (n=0)
5	<b>10.0%</b> (n=2)	<b>0.0%</b> (n=0)
More than 5	<b>30.0%</b> (n=6)	<b>50.0%</b> (n=2)
Other	<b>5.0%</b> (n=1)	<b>0.0%</b> (n=0)



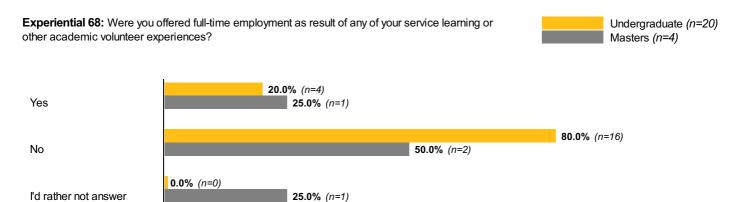








25%



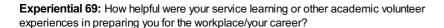
50%

75%

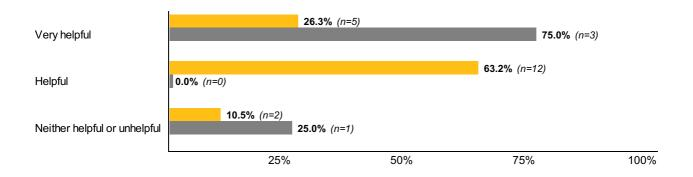
100%





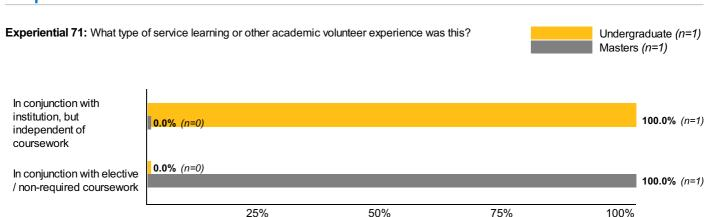
















Experiential 72: How many assistantships did you complete?

	Undergraduate n=7	Masters n=2
1	<b>57.1%</b> (n=4)	<b>0.0%</b> (n=0)
2	<b>42.9%</b> (n=3)	<b>50.0%</b> (n=1)
3	<b>0.0%</b> (n=0)	<b>0.0%</b> (n=0)
4	<b>0.0%</b> (n=0)	<b>0.0%</b> (n=0)
5	<b>0.0%</b> (n=0)	<b>50.0</b> % ( <i>n</i> =1)
More than 5	<b>0.0%</b> (n=0)	<b>0.0%</b> (n=0)





Experiential 73: Please indicate if these experiences were full or part-time. (Select all that apply)

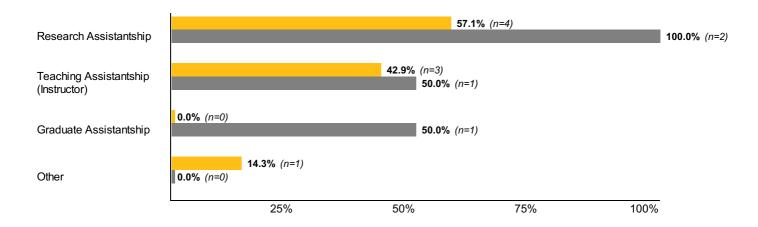
	Undergraduate n=7	<b>Masters</b> n=2
Part-time	<b>71.4%</b> (n=5)	<b>50.0%</b> (n=1)
Full-time	<b>28.6%</b> (n=2)	<b>50.0%</b> (n=1)







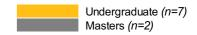


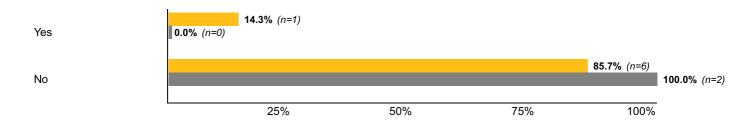






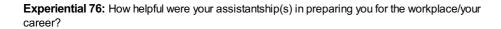




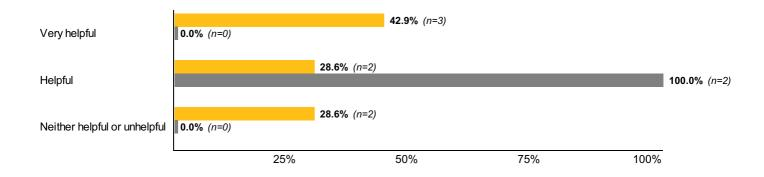
















Experiential 79: How many field experiences or practicums did you complete?

	Undergraduate n=19	<b>Masters</b> n=9
1	<b>21.1%</b> (n=4)	<b>55.6%</b> (n=5)
2	<b>42.1%</b> (n=8)	<b>22.2%</b> (n=2)
3	<b>5.3%</b> (n=1)	<b>0.0%</b> (n=0)
4	<b>5.3%</b> (n=1)	<b>11.1%</b> (n=1)
5	<b>5.3%</b> (n=1)	<b>0.0%</b> (n=0)
More than 5	<b>21.1%</b> (n=4)	11.1% <i>(n=1)</i>





Experiential 80: Please indicate if these experiences were full or part-time. (Select all that apply)

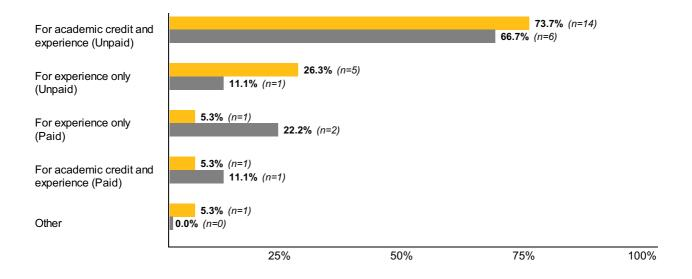
	<b>Undergraduate</b> n=19	<b>Masters</b> n=9
Part-time	<b>78.9%</b> (n=15)	<b>66.7%</b> (n=6)
Full-time	<b>26</b> .3% ( <i>n</i> =5)	<b>33.3%</b> (n=3)





**Experiential 81:** What types of field experiences or practicums did you complete? (Select all that apply)



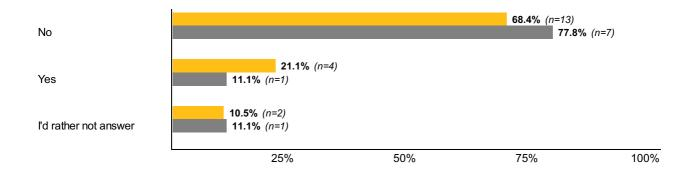






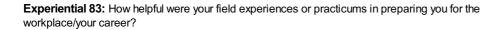
**Experiential 82:** Were you offered full-time employment as result of any of your field experiences or practicums?



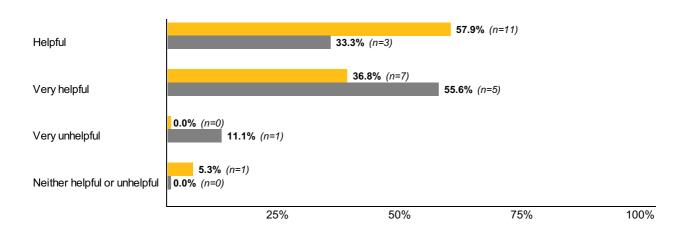






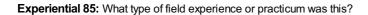




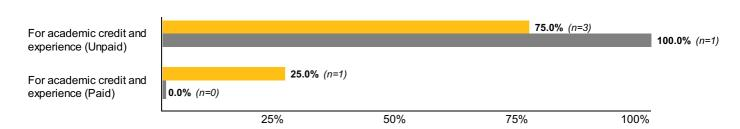






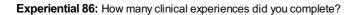


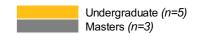


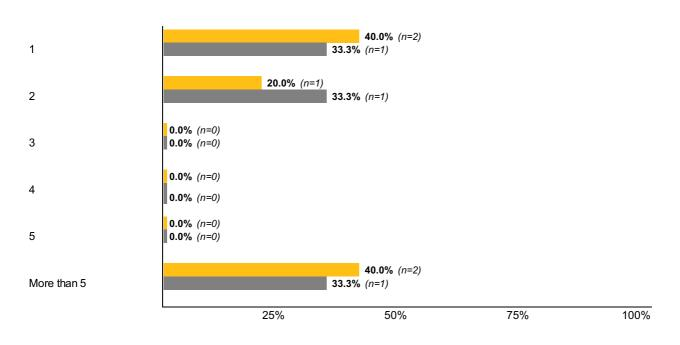










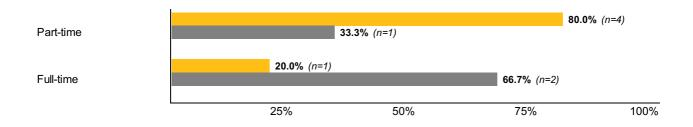











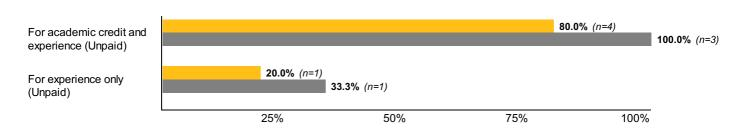






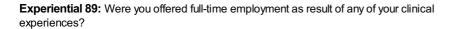


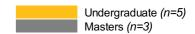


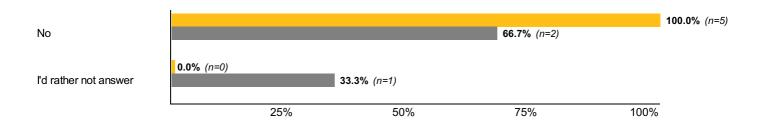






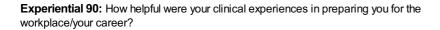




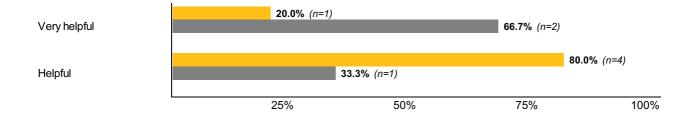
















### **Student Teaching**

Experiential 94: Please indicate if this experience was full or part-time. (Select all that apply)

	Undergraduate n=10	Masters n=4
Part-time	<b>60.0%</b> (n=6)	<b>50.0%</b> (n=2)
Full-time	<b>50.0%</b> (n=5)	<b>50.0%</b> (n=2)





## Student Teaching: Grade Level

**Experiential 95:** Please indicate the grade you taught and whether the school was public or private.

	<b>Undergraduate</b> n=9	<b>Masters</b> n=3
Pre-K	<b>0.0%</b> (n=0)	<b>0.0%</b> (n=0)
Kindergarten	<b>0.0%</b> (n=0)	<b>0.0%</b> (n=0)
1st	11.1% (n=1)	<b>0.0%</b> (n=0)
2nd	<b>0.0%</b> (n=0)	<b>0.0%</b> (n=0)
3rd	<b>0.0%</b> (n=0)	<b>0.0%</b> (n=0)
4th	<b>22.2%</b> (n=2)	<b>0.0%</b> (n=0)
5th	<b>0.0%</b> (n=0)	<b>0.0%</b> (n=0)
6th	<b>0.0%</b> (n=0)	<b>0.0%</b> (n=0)
7th	<b>22.2%</b> (n=2)	<b>33.3%</b> (n=1)
8th	<b>22.2%</b> (n=2)	<b>0.0%</b> (n=0)
9th	<b>0.0%</b> (n=0)	<b>0.0%</b> (n=0)
10th	<b>0.0%</b> (n=0)	<b>0.0%</b> (n=0)
11th	<b>0.0%</b> (n=0)	<b>0.0%</b> (n=0)
12th	<b>0.0%</b> (n=0)	<b>0.0%</b> (n=0)
Non-grade level	<b>0.0%</b> (n=0)	33.3% (n=1)
More than one grade level (Multiple positions)	<b>11.1%</b> (n=1)	<b>0.0%</b> (n=0)
Other	11.1% (n=1)	33.3% (n=1)





## Student Teaching: Public/Private/Charter

**Experiential 95:** Please indicate the grade you taught and whether the school was public or private.

	<b>Undergraduate</b> n=9	<b>Masters</b> n=3
Public	<b>77.8%</b> (n=7)	<b>66.7%</b> (n=2)
Private	<b>11.1%</b> (n=1)	<b>0.0%</b> (n=0)
Other	<b>11.1%</b> (n=1)	<b>33.3%</b> (n=1)





## **Student Teaching**

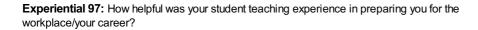
**Experiential 96:** Were you offered full-time employment as result of your student teaching experience?

	Undergraduate n=10	<b>Masters</b> n=4
Yes	<b>50.0%</b> (n=5)	<b>0.0%</b> (n=0)
No	<b>40.0%</b> (n=4)	<b>100.0%</b> (n=4)
I'd rather not answer	<b>10.0%</b> (n=1)	<b>0.0%</b> (n=0)

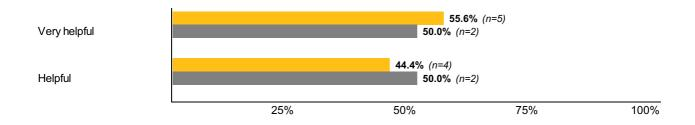




### **Student Teaching**

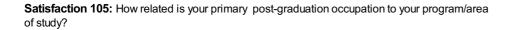




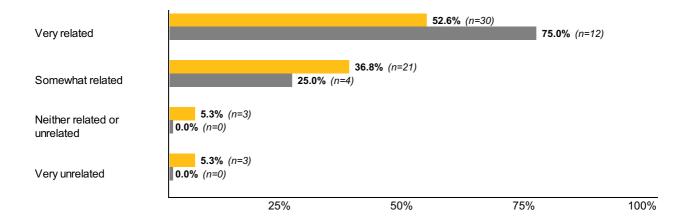






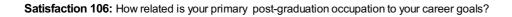




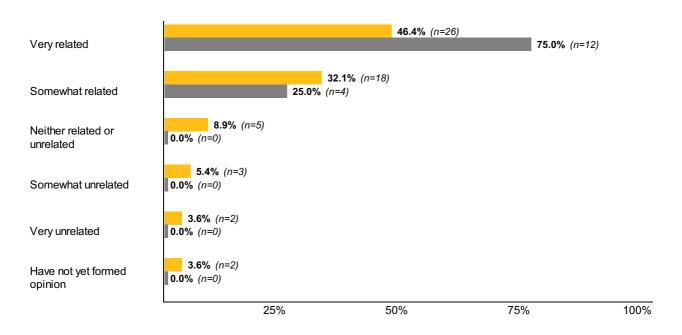











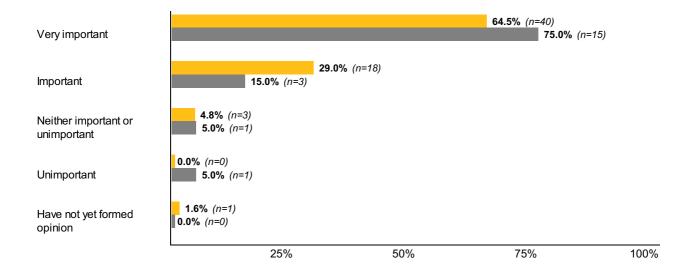






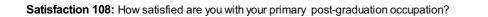
**Satisfaction 107:** How important to you is it that your primary post-graduation occupation or career is related to your program/area of study?

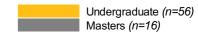


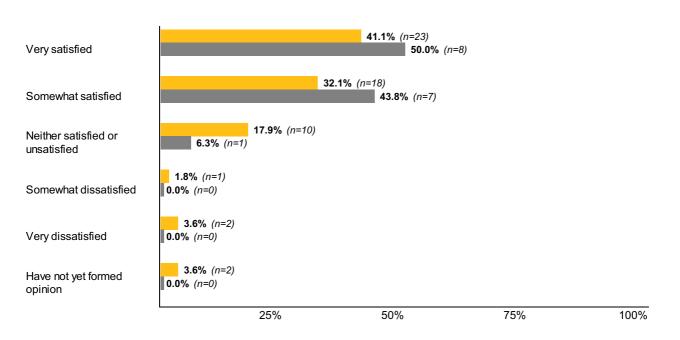
















**Motivation 109:** Which of these best describes your situation before beginning the degree you recently completed? (Select all that apply)

	<b>Undergraduate</b> n=62	Masters n=20
Working full-time	<b>32.3%</b> (n=20)	<b>65.0%</b> (n=13)
Recently completed high school or GED	<b>46.8%</b> (n=29)	<b>0.0%</b> (n=0)
Working part-time	<b>21.0%</b> (n=13)	<b>10.0%</b> (n=2)
Recently completed post-secondary education	6.5% (n=4)	<b>35.0</b> % ( <i>n</i> =7)
Caring for children or other family	<b>9.7%</b> (n=6)	<b>20.0</b> % (n=4)
Unemployed and seeking employment	<b>11.3%</b> (n=7)	<b>10.0%</b> (n=2)
Other	<b>4.8%</b> (n=3)	<b>5.0</b> % (n=1)
Unemployed and not seeking employment	<b>4.8%</b> (n=3)	<b>5.0%</b> (n=1)
Engaged in military service	<b>1.6%</b> (n=1)	<b>0.0%</b> (n=0)





**Motivation 110:** What was your primary motivation when beginning the degree you recently completed?

	Undergraduate n=62	Masters n=20
Employment opportunities	<b>33.9%</b> (n=21)	<b>25.0%</b> (n=5)
Personal enrichment	<b>32.3%</b> (n=20)	<b>30.0%</b> (n=6)
Income potential	<b>8.1%</b> (n=5)	<b>20.0</b> % ( <i>n</i> =4)
Professional prestige	<b>11.3%</b> (n=7)	<b>5.0%</b> (n=1)
Impact on society	<b>8.1%</b> (n=5)	<b>15.0%</b> (n=3)
Job satisfaction	<b>6.5%</b> (n=4)	<b>0.0%</b> (n=0)
Other	<b>0.0%</b> (n=0)	<b>5.0%</b> (n=1)





**Motivation 111:** What was your primary motivation when finishing the degree you recently completed?

	Undergraduate n=62	<b>Masters</b> n=20
Employment opportunities	<b>35.5%</b> (n=22)	<b>25.0%</b> (n=5)
Personal enrichment	<b>22.6%</b> (n=14)	<b>20.0%</b> (n=4)
Impact on society	<b>11.3%</b> (n=7)	<b>30.0%</b> (n=6)
Professional prestige	<b>17.7%</b> (n=11)	<b>0.0%</b> (n=0)
Income potential	<b>8.1%</b> (n=5)	<b>15.0%</b> (n=3)
Job satisfaction	<b>4.8%</b> (n=3)	<b>5.0%</b> (n=1)
Other	<b>0.0%</b> (n=0)	<b>5.0%</b> (n=1)





**Motivation 112:** How helpful was your degree in allowing you to affect each of the following outcomes? Please rate each option from "Very Unhelpful" to "Very Helpful."

	Undergraduate n=61	Masters n=20
Employment opportunities = Very Helpful	<b>39.3%</b> (n=24)	<b>50.0%</b> (n=10)
Employment opportunities = Helpful	<b>34.4%</b> (n=21)	<b>35.0%</b> (n=7)
Employment opportunities = Neither Helpful nor Unhelpful	<b>11.5%</b> (n=7)	5.0% (n=1)
Employment opportunities = Unhelpful	<b>0.0%</b> (n=0)	<b>0.0%</b> (n=0)
Employment opportunities = Very Unhelpful	<b>3.3%</b> (n=2)	<b>5.0%</b> (n=1)
Employment opportunities = Have not yet formed opinion	<b>11.5%</b> (n=7)	<b>5.0%</b> (n=1)
Impact on society = Very Helpful	<b>21.3%</b> (n=13)	<b>30.0%</b> (n=6)
Impact on society = Helpful	<b>49.2%</b> (n=30)	<b>45.0%</b> (n=9)
Impact on society = Neither Helpful nor Unhelpful	<b>13.1%</b> (n=8)	<b>15.0%</b> (n=3)
Impact on society = Unhelpful	<b>0.0%</b> (n=0)	<b>0.0%</b> (n=0)
Impact on society = Very Unhelpful	<b>1.6%</b> (n=1)	<b>5.0%</b> (n=1)
Impact on society = Have not yet formed opinion	<b>14.8%</b> (n=9)	<b>5.0</b> % (n=1)
Income potential = Very Helpful	<b>18.0%</b> (n=11)	<b>15.0%</b> (n=3)
Income potential = Helpful	<b>44.3%</b> (n=27)	<b>60.0%</b> (n=12)
Income potential = Neither Helpful nor Unhelpful	<b>23.0%</b> (n=14)	<b>10.0%</b> (n=2)
Income potential = Unhelpful	<b>1.6%</b> (n=1)	<b>0.0%</b> (n=0)
Income potential = Very Unhelpful	<b>1.6%</b> (n=1)	<b>5.0%</b> (n=1)
Income potential = Have not yet formed opinion	<b>11.5%</b> (n=7)	<b>10.0%</b> (n=2)
Job satisfaction = Very Helpful	<b>24.6%</b> (n=15)	<b>20.0</b> % (n=4)
Job satisfaction = Helpful	<b>41.0%</b> (n=25)	<b>50.0%</b> (n=10)

Job satisfaction = Neither Helpful nor Unhelpful	<b>16.4%</b> (n=10)	<b>15.0%</b> (n=3)
Job satisfaction = Unhelpful  12-Month Post Graduation Survey Snapshot	<b>0.0%</b> (n=0)	<b>0.0%</b> (n=0)
Job satisfaction = Very Unhelpful	<b>3.3%</b> (n=2)	<b>5.0%</b> (n=1)
Job satisfaction = Have not yet formed opinion	<b>13.1%</b> (n=8)	<b>10.0%</b> (n=2)
Personal enrichment = Very Helpful	<b>45.9%</b> (n=28)	<b>35.0%</b> (n=7)
Personal enrichment = Helpful	<b>41.0%</b> (n=25)	<b>60.0%</b> (n=12)
Personal enrichment = Neither Helpful nor Unhelpful	<b>3.3%</b> (n=2)	<b>5.0%</b> (n=1)
Personal enrichment = Unhelpful	<b>0.0%</b> (n=0)	<b>0.0%</b> (n=0)
Personal enrichment = Very Unhelpful	<b>1.6%</b> (n=1)	<b>0.0%</b> (n=0)
Personal enrichment = Have not yet formed opinion	<b>8.2%</b> (n=5)	<b>0.0%</b> (n=0)
Professional prestige = Very Helpful	<b>29.5%</b> (n=18)	<b>35.0%</b> (n=7)
Professional prestige = Helpful	<b>42.6%</b> (n=26)	<b>40.0%</b> (n=8)
Professional prestige = Neither Helpful nor Unhelpful	<b>14.8%</b> <i>(n</i> =9)	<b>10.0%</b> (n=2)
Professional prestige = Unhelpful	<b>0.0%</b> (n=0)	<b>0.0%</b> (n=0)
Professional prestige = Very Unhelpful	<b>1.6%</b> (n=1)	<b>5.0%</b> (n=1)
Professional prestige = Have not yet formed opinion	<b>11.5%</b> (n=7)	<b>10.0%</b> (n=2)